

# March 17, 2020 Primary Election (Extended) Official Canvass Certification Data

### **FINAL RESULTS**

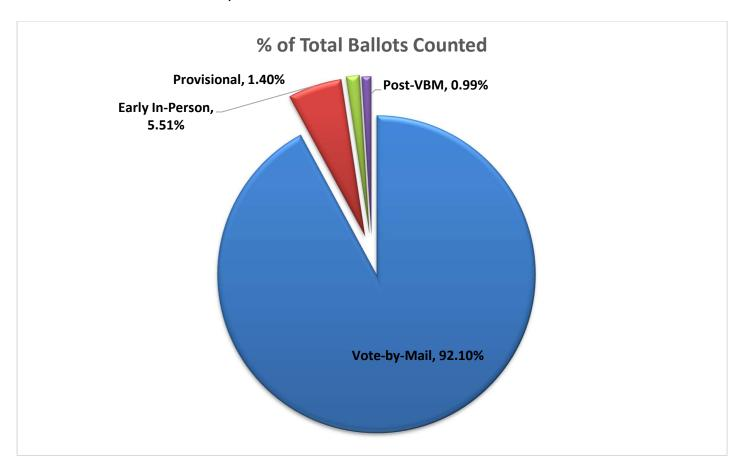
Official Election Results for the March 17, 2020 Primary Election (Extended) are attached to the Election Summary Report.

#### **SUMMARY OF OFFICIAL CANVASS**

There were a total of 196,785 ballots tabulated for the March 17, 2020 Primary Election (Extended). Below is a breakdown of the ballots counted by category and a percentage of the total vote by category.

Category	Ballots Cast	% of Total Ballots Counted
Vote-by-Mail (VBM)	181,232	92.10%
Early In-Person (EIP)	10,849	5.51%
Provisional	2,760	1.40%
Post-VBM	1,944	0.99%

Total 196,785



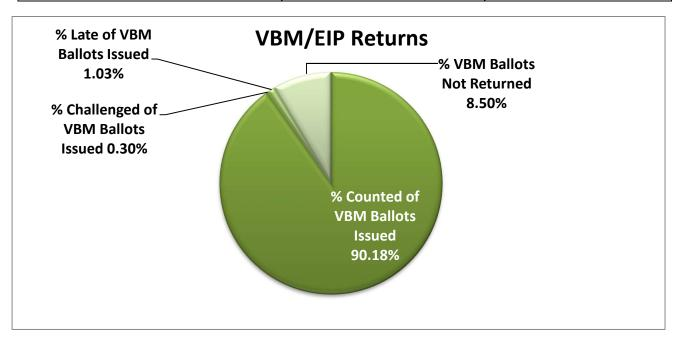
## **VOTE BY MAIL/EARLY IN-PERSON SUMMARY**



VBM/EIP Data				
	Vote by Mail	Early In-Person	Military and Overseas	<u>Total</u>
Issued	203,829	10,857	742	215,428
Returned and Counted	182,999	10,857	413	194,269
Challenged	634	0	3	637
Returned Late	2,212	0	0	2,212
Not Returned	17,984	0	326	18,310

VBM/EIP Data Challenge Rate	
Overall Return Rate	91.50%
Challenge Rate (Total)	1.45%
Challenge Rate (Late Removed)	0.33%

VBM/EIP Ballots Challenged	Number of Challenged Ballots	% of Total Challenged VBM
ID Envelope not returned	269	42.23%
Non-Matching ID	109	17.11%
No Signature	100	15.70%
No Identification	46	7.22%
No Stub on ballot	36	5.65%
ID Envelope not completed	29	4.55%
No ballot returned in ID envelope	23	3.61%
Wrong voter completed ID Envelope	13	2.04%
Registration address and AV ID envelope address do not match	8	1.26%
Signature does not match Registration	4	0.63%
Total	637	



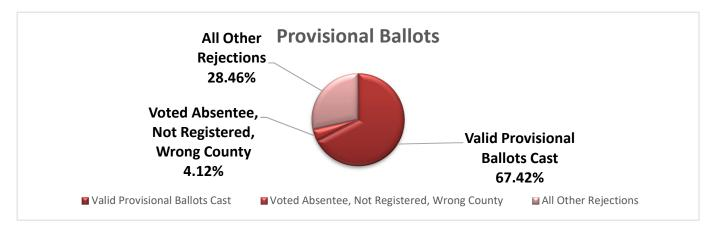


#### PROVISIONAL VOTING SUMMARY

A total of 4,097 Provisional Ballots were cast during the March 17, 2020 Primary Election (Extended). There were 2,729 through Vote-by-Mail, 422 during Early In-Person Voting and 944 on Election Day at the Board of Elections. Of those ballots, 2,760 (67.37%) were valid and tabulated by the Ballot Department. There were 1,335 invalid Provisional Ballots, resulting in a 32.58%\* rejection rate for this election.

\*The Provisional Rejection Rate is 28.46% when provisional voters who have already cast a VBM Ballot, are Not Registered or Voted in the Wrong County are excluded.

Provisional Data		
Total Provisional Ballots Cast	4,097	
Valid Provisional Ballots (includes Correct Location & APRI remakes)	2,762	67.42%
Wrong Precinct, Correct Location of Valid Provisionals	48	1.74%
Rejected Provisional Ballots	1,335	32.58%
Voter cast provisional ballot in-person on April 28, 2020; did not		
claim to have a disability or inability to receive mail; and did not		
apply for an absentee ballot by noon on April 25, 2020	754	56.48%
Late Postmark	279	20.90%
Not Registered	143	10.71%
No ID Envelope	56	4.19%
Voted Absentee	20	1.50%
Non-Matching ID	18	1.35%
Missing ID	14	1.05%
Missing Address	11	0.82%
Empty Envelope – No Ballot Returned	10	0.75%
Missing Date of Birth	9	0.67%
Voted in Wrong County	6	0.45%
Non-Matching Signature	5	0.37%
Valid Provisional Ballot Already Returned	5	0.37%
No Signature	4	0.30%
Invalid Address	1	0.07%





### **BALLOT REMAKES**

During the election, 3,072 ballot sheets were processed in accordance with the CCBOE Remake Policy (approved by the Board on May 17, 2013). Of those, 1,527 sheets were removed and remade prior to scanning and categorized as UOCAVA or Voted For Ineligible Contest(s). The overall remake rate for this election was 0.858%. Excluding UOCAVA and Voted for Ineligible Contest(s), the remake rate for this election was 0.432%.

(\*) indicate categories in which no sheets are to be remade, rather the original ballot sheet is tabulated.

Reason for Remake	Number of Remakes	% of Total Remakes
1 - Ballot folded, torn or mutilated.	398	12.96%
2 - Ballot contains indeterminate marks not made by		
the voter.	-	0.00%
3 - UOCAVA Ballot that cannot be accurately read by		
automatic tabulating equipment.	818	26.63%
4 - Ballot contains votes for ineligible contest(s).	709	23.08%
5 - Inadvertent mark made by the voter, resulting in		
the scanner detecting an over vote or an		
indeterminate mark.	51	1.66%
6 - Voter marked entire ballot contrary to the		
instruction listed at the beginning of the ballot.	222	7.23%
*7 - Voter marked part of the ballot according to the		
ballot marking instructions contained on the ballot,		
and part of the ballot contrary to the instructions.	71	2.31%
*8 - Over vote, voter marked the ballot more than the		
permissible number of times for a particular contest,		
and there is no indication of contrary intent.	246	8.01%
9 - Voter marked the ballot more than the permissible		
number of times for a particular contest, however, the		
voter also made an indication of contrary intent and		
the voter's choice can be determined.	547	17.81%
*10 - Voter filled in the oval next to a candidate for an		
office and also cast a write-in vote for a different		
candidate for the same office by filling in the oval of,		
and the writing in of, the name of a write-in candidate.	1	0.03%
11 - Voter filled in the oval next to a candidate for an		
office and also cast a write-in vote for the same		
candidate for the same office by filling in the oval of,		
and the writing in of, the name of a write-in candidate.	9	0.29%
Total	3,072	100.00%

Category	Remakes Removed	Remake Rate
Regular VBM & Provisional Ballot Scanning	1,545	0.432%
UOCAVA & Voted for Ineligible Contest(s)	1,527	0.426%
Total	3,072	0.858%



### **OVER VOTES**

There was a total of 1,298 over votes recorded, resulting in a 0.66% over vote rate for the election.

### **VOTER HISTORY**

Nine hundred eighty (980) precincts were involved in this election. Voter History is ongoing.

#### **RECOUNTS**

There is one (1) automatic recount for this election. The recount will be conducted beginning Tuesday, May 26, 2020 at 9:30AM.

Republican - For Member of County Central Committee – Cleveland 07-J

The requested recount deadline is Tuesday, May 26th at 4:00PM.

#### **AUDIT**

The post-election audit will be conducted beginning Tuesday, June 9<sup>th</sup> at 9:00AM.

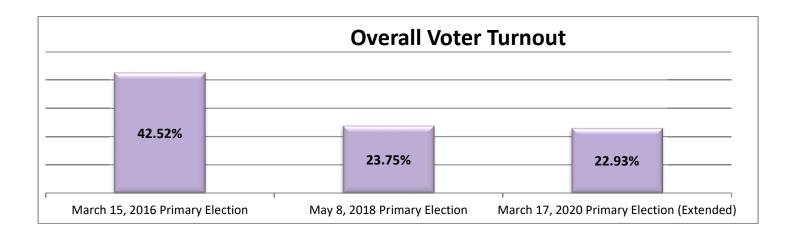
The audit will be conducted using the batch-based risk-limiting audit method.



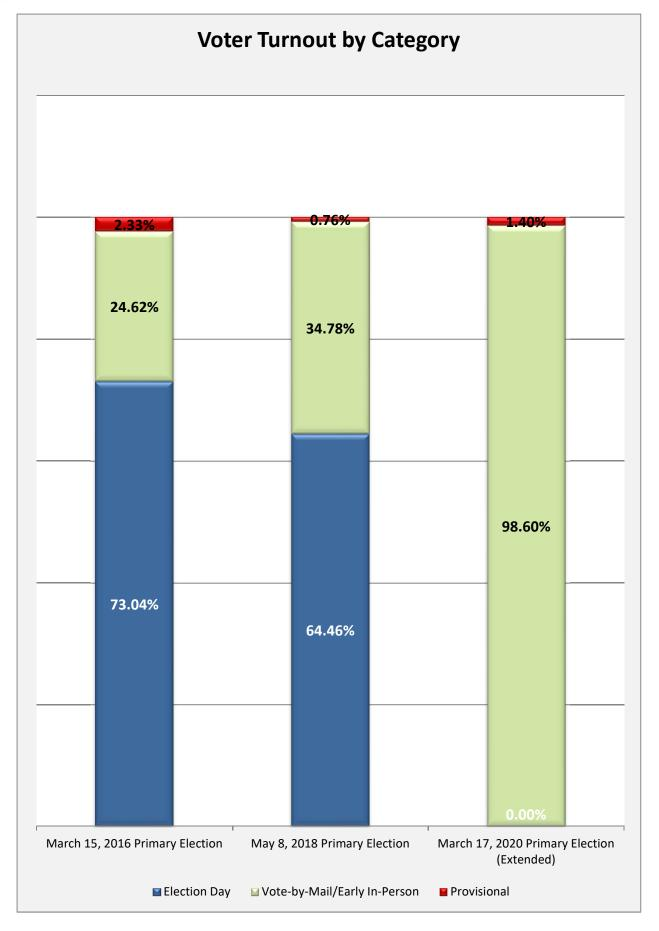
# **HISTORICAL DATA**

The following data sets and graphs include comparisons related to election information and voting method distributions (ballot categories).

	March 15, 2016 Primary Election	May 8, 2018 Primary Election	March 17, 2020 Primary Election (Extended)
Precincts	980	975	980
Registered Voters	849,206	886,623	858,057
Ballots Cast - Counted	361,098	210,582	196,785
Election Day	262,695	135,532	N/A
Vote-by-Mail	86,474	72,318	181,232
Early In-Person	N/A	N/A	10,849
Provisional	8,430		
		1,599	2,760
Post-Election Day	1,068	203	N/A
Post VBM	2,440	932	1,944
Voter Turnout	42.52%	23.75%	22.93%



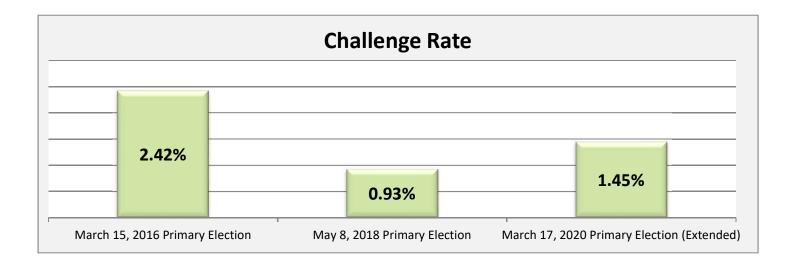


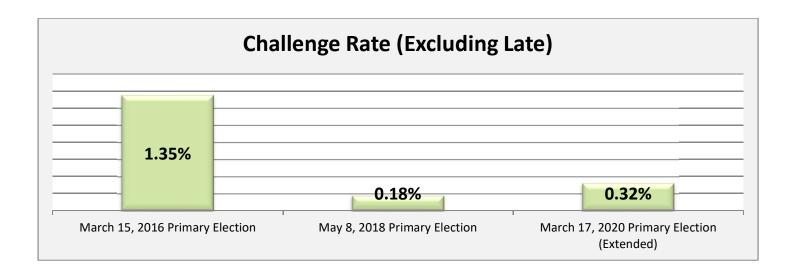




#### Vote-by-Mail/Early In-Person Data

	March 15, 2016 Primary Election	May 8, 2018 Primary Election	March 17, 2020 Primary Election (Extended)
Total VBM Ballots Issued	98,816	82,096	215,428
Total VBM Ballots Returned	90,163	74,079	197,118
VBM Ballots Counted	88,945	73,393	194,269
VBM Ballots Challenged	2,179	686	2,849
Late VBM Ballots	961	555	2,212
% Returned of VBM Ballots Issued	91.24%	90.23%	91.50%
% Counted of VBM Ballots Returned	98.65%	99.07%	98.55%
% Challenged of VBM Ballots Returned	2.42%	0.93%	1.45%
% Late of VBM Ballots Issued	0.97%	0.68%	1.03%
% Challenge Rate Excluding Late	1.35%	0.18%	0.32%







#### **Provisional Data**

	March 15, 2016 Primary Election	May 8, 2018 Primary Election	March 17, 2020 Primary Election (Extended)
Provisional Ballots - CAST	10,401	1,781	4,097
Provisional Ballots - VALID	8,430	1,599	2,762
Provisional Ballots - REJECTED	1,971	182	1,335
% Valid of All Provisional Ballots Cast	81.05%	89.78%	67.42%
% Rejected of All Provisional Ballots Cast	18.95%	10.22%	32.58%
VBM Voters	94	24	20
Not Registered In The State of Ohio	1,191	75	143
Wrong Precinct and Correct Location	438	44	48
<b>Correct Location Remakes</b>	266	58	48
% Rejected Not Including VBM & Not Registered	6.60%	4.66%	28.61%
% Wrong Precinct and Correct Location	4.21%	2.47%	1.17%

