

June 21, 2016 Recall Election Official Canvass Certification Data

FINAL RESULTS

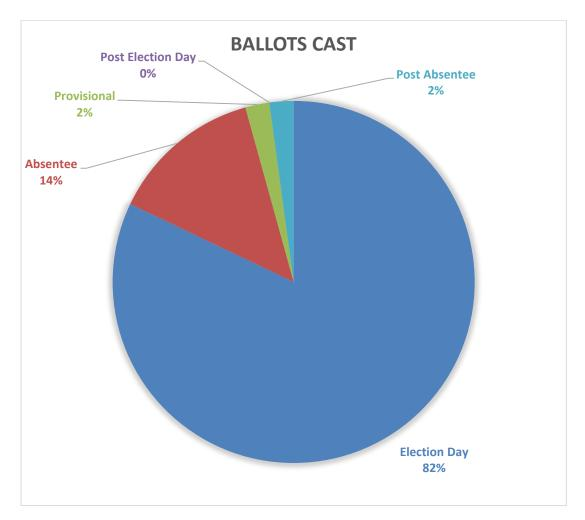
Official Election Results for the June 21, 2016 Recall Election are attached to the Election Summary Report.

SUMMARY OF OFFICIAL CANVASS

There were a total of 279 ballots tabulated for the June 21, 2016 Recall Election. Below is a breakdown of the ballots counted by category and a percentage of the total vote by category.

Category	Ballots Cast	% of Total Ballots Counted
Election Day	229	82.08%
Absentee	38	13.62%
Provisional	6	2.15%
Post Election Day	0	0.00%
Post Absentee	6	2.15%

Total 279



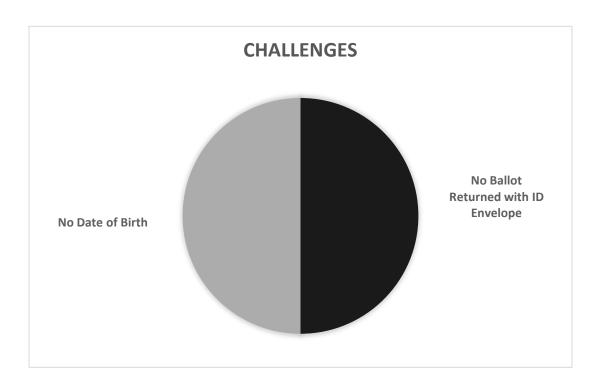


ABSENTEE / VOTE BY MAIL

The Cuyahoga County Board of Elections received a total of 51 valid Absentee/Vote by Mail applications. Of those requests, 46 ballots were returned (90.19%). The Ballot Department tabulated 44 Absentee/Vote by Mail Ballots. There were two (2) ballots challenged in this election resulting in a challenge rate of 4.34%.

Absentee Challenge Category	Number of Challenged Ballots	% of Total Challenged Absentee
Returned Too Late	0	0.00%
ID Envelope Not Returned	0	0.00%
No Signature on ID Envelope	0	0.00%
No Date of Birth	1	50.00%
No Identification	0	0.00%
No Ballot Returned with ID Envelope	1	50.00%
ID Envelope Not Completed	0	0.00%
Registration Address does not match Address on ID		
Envelope	0	0.00%
Returned Ballot to Polling Location	0	0.00%
No Stub or Stub Removed	0	0.00%
ID does not match Registration Database	0	0.00%
Wrong Voter Completed Envelope	0	0.00%
Canceled/Inactive	0	0.00%
Invalid Signature	0	0.00%
More Than one Ballot Type Returned	0	0.00%
Name Changed after Ballot Issued	0	0.00%

Total 2





Column1	Column2
TOTAL BALLOTS COUNTED	279
TOTAL ABSENTEE BALLOTS REQUESTED	51
TOTAL ABSENTEE BALLOTS RETURNED	46
TOTAL ABSENTEE BALLOTS COUNTED	44
TOTAL BALLOTS CHALLENGED	5
CHALLENGES CORRECTED	3
CHALLENGES NOT CORRECTED	2
Total Absentee Challenges Correctable by 11-S	4
Total Absentee Challenges NOT Correctable by 11-S (including late)	1
Total Absentee Challenges Corrected by 11-S	3
Remaining Challenges That Could Have Been Corrected by 11-S But Were Not	1
ABSENTEE BALLOTS RETURNED LATE	0
% COUNTED of All Ballots Counted	15.77%
% RETURNED of Absentee Ballots Requested	90.20%
% COUNTED of Absentee Ballots Returned	95.65%
% CHALLENGED of VBM Ballots Returned	4.35%
% CHALLENGED Not Including Late	4.35%
% CORRECTED of All Challenges	60.00%
% CORRECTED Not Including Late	60.00%
% LATE of Absentee Ballots Returned	0.00%
% LATE of All Remaining Challenges	0.00%

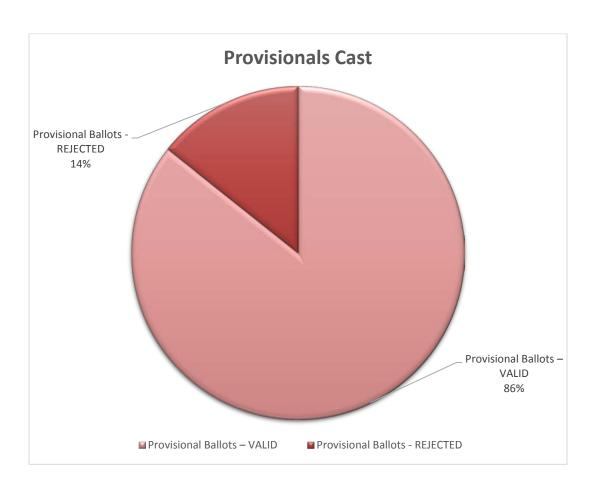


PROVISIONAL VOTING SUMMARY

A total of seven (7) Provisional Ballots were cast on Election Day. Of those ballots, six (6) are valid (86%) and tabulated by the Ballot Department. There was one (1) invalid Provisional Ballot resulting in a 14% rejection rate for this election. Details of the rejection are below.

Provisional Data		
Provisional Ballots – CAST	7	
Provisional Ballots – VALID		
Provisional Ballots – REJECTED		

Reason for Rejection	# Rejected	
No Signature	1	
Total Rejections	1	





BALLOT REMAKES

During the election, 5 ballot pages were processed in accordance with the CCBOE Remake Policy (approved by the Board on May 17, 2013). All 5 remakes were processed during the Unofficial Canvass. The following is a breakdown by category:

Reason for Remake	Number of Remakes	% of Total Remakes
1 - Ballot folded, torn or mutilated.	0	0.00%
2 - Ballot contains indeterminate marks not made by the voter.	0	0.00%
3 - UOCAVA Ballot that cannot be accurately read by automatic tabulating equipment.	1	20.00%
4 - Ballot contains votes for ineligible contest(s).	3	60.00%
5 - Inadvertent mark made by the voter, resulting in the scanner detecting an over vote or an indeterminate mark.	0	0.00%
6 - Voter marked entire ballot contrary to the instruction listed at the beginning of the ballot.	1	20.00%
7 - Voter marked part of the ballot according to the ballot marking instructions contained on the ballot, and part of the ballot contrary to the instructions.	0	0.00%
8 - Over vote, voter marked the ballot more than the permissible number of times for a particular contest, and there is no indication of contrary intent.	0	0.00%
9 - Voter marked the ballot more than the permissible number of times for a particular contest, however, the voter also made an indication of contrary intent and the voter's choice can be determined.	0	0.00%
10- Voter filled in the oval next to a candidate for an office and also cast a write-in vote for a different candidate for the same office by filling in the oval of, and the writing in of, the name of a write-in candidate.	0	0.00%
11- Voter filled in the oval next to a candidate for an office and also cast a write-in vote for the same candidate for the same office by filling in the oval of, and the writing in of, the name of a write-in candidate.	0	0.00%

TOTAL REMAKES

Stage of Election	Number of Remake Ballots Processed	% of Total Remake Ballots Processed	
Unofficial	5	100.00%	
Official	0	0.00%	

Total 5



OVER VOTES

There was one (1) over vote recorded in this election.

VOTER HISTORY / BALLOT RECONCILIATION

Five (5) precincts were involved in this election. Voter History is complete. All five (5) precincts balanced.

Ballot Reconciliation is complete. All five (5) precincts balanced.

RECOUNTS

There are no automatic recounts for this election.

The requested recount deadline is Tuesday, July 12th at 4:30PM.

AUDIT

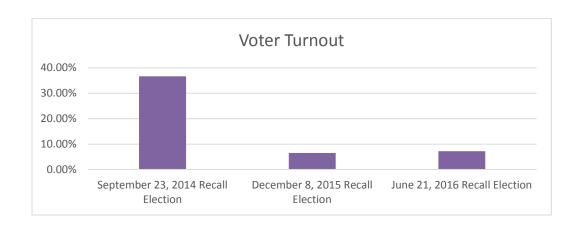
If there is no recount, the post-election audit will be conducted July 18th at 9:30 AM. The audit will be conducted using the batch-based risk-limiting audit method.



HISTORICAL DATA FOR RECALL ELECTIONS

The following data sets and graphs include comparisons related to election information and voting method distributions (ballot categories).

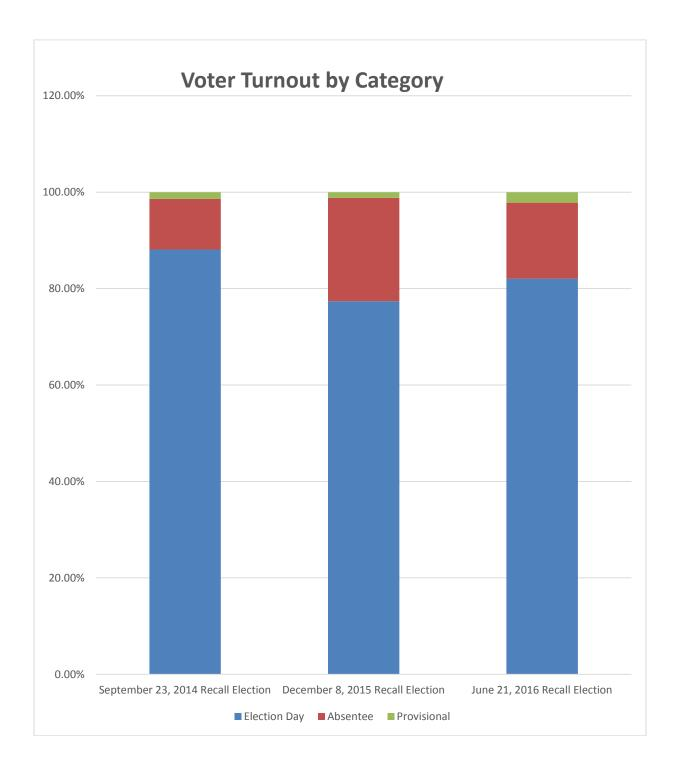
	September 23, 2014 Recall Election	December 8, 2015 Recall Election	June 21, 2016 Recall Election
Precincts	9	5	5
Registered Voters	7,577	3,863	3,867
Ballots Cast - Counted	2,780	252	279
Election Day	2,449	195	229
Absentee	287	53	38
Provisional	39	3	6
Post Absentee	5	1	6
Post Election Day	0	0	0
Voter Turnout	36.69%	6.52%	7.21%



Ballots Cast by Category - % of Total Ballots Cast

	September 23, 2014 Recall Election	December 8, 2015 Recall Election	June 21, 2016 Recall Election
Election Day	88.09%	77.38%	82.07%
Absentee	10.50%	21.43%	15.77%
Provisional	1.40%	1.19%	2.15%





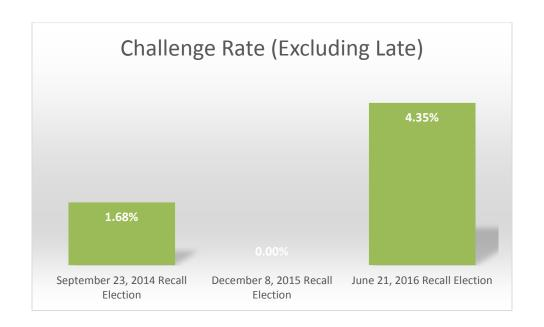


Absentee Data

	September 23, 2014 Recall Election	December 8, 2015 Recall Election	June 21, 2016 Recall Election
Total Ballots Counted	2,780	252	279
Total Absentee Ballots Requested	330	59	51
Total Absentee Ballots Returned	300	55	46
Total Absentee Ballots Counted	292	54	44
Total Absentee Ballots Challenged	18	1	5
Total Absentee Challenges Correctable by 11-S	13	0	3
Total Absentee Challenges Corrected by 11-S	10	0	2
Remaining Challenges That Could Have Been Corrected by 11-S But Were Not	3	0	4
Absentee Ballots Returned Late	3	1	1
Total Absentee Challenges NOT Correctable by 11-S (including late)	8	1	3
Total Absentee Challenges Not Corrected	8	1	1
% Absentee Ballots Counted of All Ballots Counted	10.50%	21.43%	15.77%
% Returned of Absentee Ballots Requested	90.91%	93.22%	95.67%
% Absentee Ballots Counted of Absentee Ballots Returned	97.33%	98.18%	90.20%
% Remaining Challenges of Absentee Ballots Returned	2.67%	1.82%	4.35%
% Remaining Challenges (Excluding Late) of Absentee Ballots Returned	1.68%	0.00%	4.35%
% Corrected Challenges of All Challenges	55.56%	0.00%	4.02%
% Remaining Challenges That Could Have Been Corrected by 11-S But Were Not	23.08%	N/A	60.00%
% Challenges Corrected by 11-S (Excluding Late)	66.67%	N/A	61.95%
% Late of Absentee Ballots Returned	1.00%	1.82%	0.34%
% Late of All Remaining Challenges	37.50%	100.00%	7.89%







Provisional Data

	September 23, 2014	December 8, 2015	June 21, 2016
Provisional Ballots - CAST	51	3	7
Provisional Ballots - VALID	39	3	6
Provisional Ballots - REJECTED	12	0	1
Rejected - Absentee Voters	3	0	0
Rejected - Not Including Absentee Voters	9	0	0
Rejected - Not Registered	9	0	0
Rejected - Not Including Not Registered	3	0	0
Rejected - Not Including Not Registered or Absentee Voters	0	0	0
Rejected - Wrong Precinct and Wrong Location	0	0	0
% Valid of All Provisional Ballots Cast	76.47%	100.00%	85.71%
% Rejected of All Provisional Ballots Cast	23.53%	0.00%	14.29%
% Rejected Not Including Absentee Voters	17.65%	0.00%	0.00%
% Rejected Not Including Not Registered or Absentee Voters	0.00%	0.00%	0.00%
% Wrong Precinct of All Provisional Ballots Cast	0.00%	0.00%	0.00%
Correct Location Remakes	2	0	0
12-D Forms Correctly Completed and Submitted by Poll Workers (Preventing Wrong Precinct Correct Location Ballots from Being Remade)	0	0	0



