

December 5, 2023 Recall Election Official Canvass Certification Data

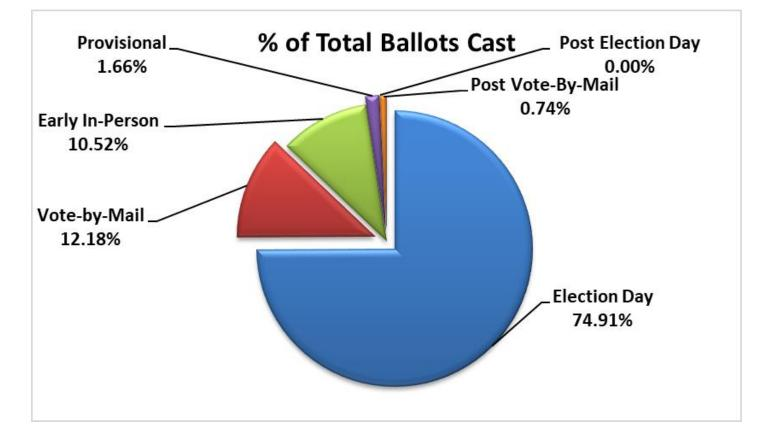
FINAL RESULTS

Official Election Results for the December 5, 2023 Recall Election are attached to the Election Summary Report.

SUMMARY OF OFFICIAL CANVASS

There was a total of 1,084 ballots tabulated for the December 5, 2023 Recall Election. Below is a breakdown of the ballots counted by category and a percentage of the total vote by category.

Category	Ballots Cast	% of Total Ballots Cast
Election Day	812	74.91%
Vote-by-Mail	132	12.18%
Early In-Person	114	10.52%
Provisional	18	1.66%
Post Election Day	0	0.00%
Post Vote-By-Mail	8	0.74%
Total	1084	





VOTE-BY-MAIL/EARLY IN-PERSON SUMMARY

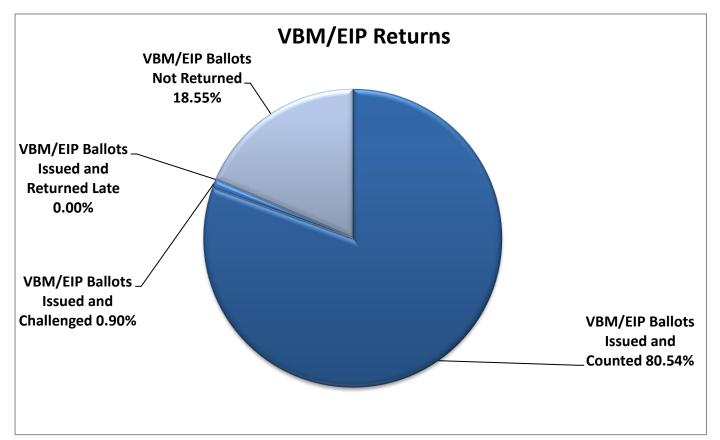
A total of 289 ballots were issued during Vote-by-Mail and Early In-Person voting. Of those ballots, 257 (98.47%) were returned and counted by the Ballot Department. There were 2 challenged or late VBM/EIP ballots, resulting in a 1.53%* Challenge Rate for this election.

*The Challenge Rate is 1.53% when voters who returned their ballot late are excluded.

VBM/EIP Data	Vote by Mail	Early In-Person	Military and Overseas	Total
Issued	171	114	4	289
Returned and Counted	141	114	2	257
Challenged	2	0	0	2
Returned Late	2	0	0	2
Not Returned	26	0	2	28

VBM/EIP Data - Challenge Rate	
Overall Return Rate	90.31%
Challenge Rate (Total)	1.53%
Challenge Rate (Late Removed)	0.77%

VBM/EIP Ballots Challenged	Number of Challenged Ballots	% of Total Challenged VBM
ID Not Provided	1	50.00%
ID Envelope Not Returned	1	50.00%
Total	2	



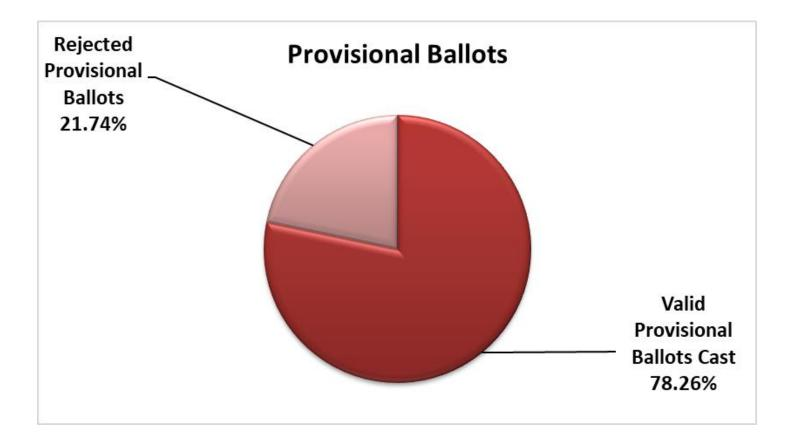


PROVISIONAL VOTING SUMMARY

A total of 23 Provisional Ballots were cast during the December 5, 2023 Recall Election. Of those ballots, 18 (80%) were valid and tabulated by the Ballot Department. There were 5 invalid Provisional Ballots, resulting in a 21.74%* rejection rate for this election.

*The Provisional Rejection Rate is 0% when provisional voters who have already cast a VBM Ballot or are Not Registered are excluded.

Provisional Data		
Total Provisional Ballots Cast	23	
Valid Provisional Ballots	18	78.26%
Wrong Precinct, Correct Location of Valid Provisionals	0	0.00%
Rejected Provisional Ballots	5	21.74%
Rejection Category	Rejected	% of Total Rejections
Not Registered	2	40.00%
Missing Identification	1	20.00%
Non-Matching Identification	1	20.00%
Invalid Address	1	20.00%





BALLOT REMAKES

During the election, 0 ballot sheets were processed in accordance with the CCBOE Adjudication (presented to the Board on August 29, 2023). The overall remake rate for this election was 0%. Excluding UOCAVA & Voted For Ineligible Contest, the remake rate for this election was 0%.

Onscreen Ballot Adjudication	Number of Remakes	% of Total Remakes
1 - Ballot folded, torn, or mutilated.	-	0.00%
2 - Ballot contains indeterminate marks not made by the voter	-	0.00%
3 - UOCAVA Ballot	-	0.00%
4 - Ballot contains votes for ineligible contest(s).	-	0.00%
5 - Inadvertent mark made by the voter, resulting in the scanner detecting an over vote or an indeterminate mark.	-	0.00%
6 - Voter marked entire ballot contrary to the instruction listed at the beginning of the ballot.	-	0.00%
7 - Voter marked part of the ballot according to the ballot marking instructions contained on the ballot, and part of the ballot contrary to the instructions.	-	0.00%
Manual Remake ONLY 8 - Voter marked part of the ballot in accordance with the ballot marking instructions contained on the ballot, and part of the ballot contrary to the instructions.	Number of Remakes	% of Total Remakes
9 - Over vote, voter marked the ballot more than the permissible number of times for a particular contest, and there is no indication of contrary intent	-	0.00%
10 - Voter filled in an oval next to a candidate for an office and also cast a write-in vote for a vote for a candidate for the same office by filling in the oval of, and the writing in of, the name of a write-in candidate.	_	0.00%
Total	0	0.00%

Category	Remakes Removed	Remake Rate
Regular VBM & Provisional Ballot Scanning	-	0.00%
UOCAVA & Voted For Ineligible Contest	-	0.00%
Total	0	0.00%



OVER VOTES

No over votes were recorded, resulting in a 0% over vote rate for the election.

VOTER HISTORY / BALLOT RECONCILIATION

Fifteen (15) precincts were involved in this election. Voter History is complete.

Ballot Reconciliation is ongoing.

RECOUNTS

There is no automatic recount for this election.

The requested recount deadline is Wednesday, December 27, 2023 at 4:00 PM.

AUDIT

The post-election audit will be conducted on January 8, 2024.

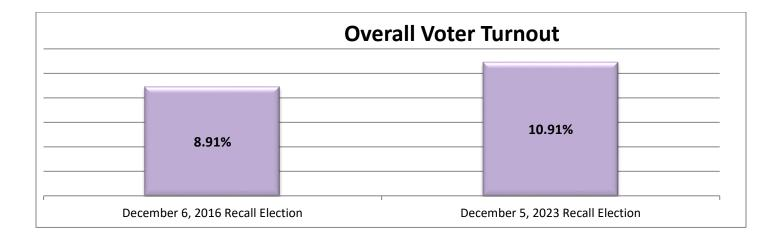
The audit will be conducted using the batch-based risk-limiting audit method.



HISTORICAL DATA

The following data sets and graphs include similar election comparisons related to election information and voting method distributions (ballot categories).

	December 6, 2016 Recall Election	December 5, 2023 Recall Election
Precincts	15	15
Registered Voters	12,369	9,940
Ballots Cast - Counted	1,102	1,084
Election Day	900	812
Vote-by-Mail	182	132
Early In-Person	n/a	114
Provisional	16	18
Post Election Day	0	0
Post Vote-by-Mail	4	8
Voter Turnout	8.91%	10.91%

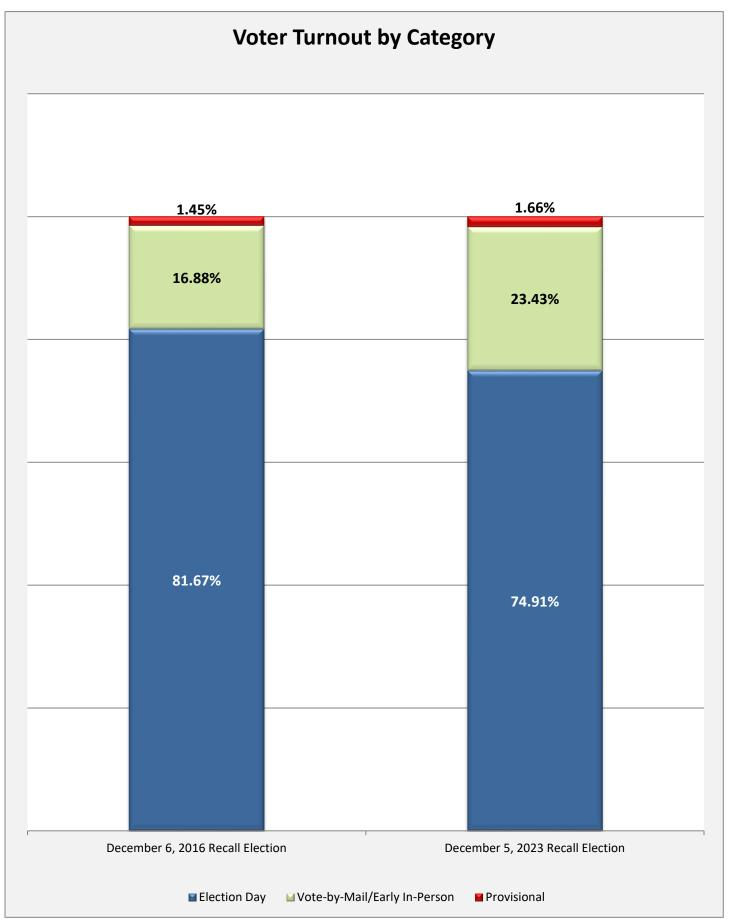


Ballots Cast by Category - % of Total Ballots Cast

	December 6, 2016 Recall Election	December 5, 2023 Recall Election
Election Day	81.67%	74.91%
Vote-by-Mail/Early In-Person	16.88%	23.43%
Provisional	1.45%	1.66%

6 of 9

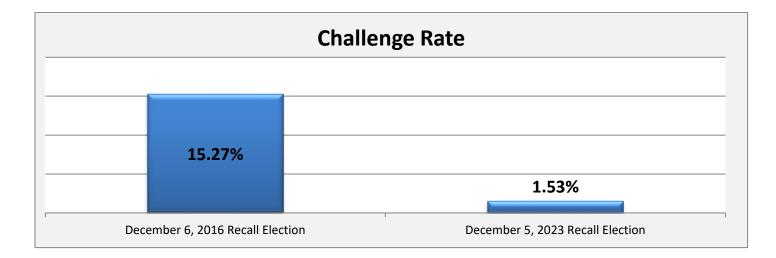


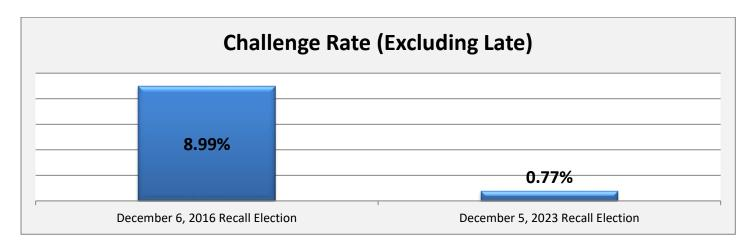




Vote-by-Mail Data

	December 6, 2016 Recall Election	December 5, 2023 Recall Election
VBM Ballots Issued	290	289
VBM Ballots Returned	203	261
VBM Ballots Counted	186	257
VBM Ballots Challenged	17	2
VBM Ballots Returned Late	14	2
VBM Ballots Issued and Returned	70.00%	90.31%
VBM Ballots Returned and Counted	91.63%	98.47%
VBM Ballots Returned and Challenged	15.27%	1.53%
VBM Ballots Issued and Returned Late	4.83%	0.69%
VBM Ballots Returned and Challenged (excluding late)	8.99%	0.77%







Provisional Data

	December 6, 2016 Recall Election	December 5, 2023 Recall Election
Provisional Ballots - CAST	16	23
Provisional Ballots - VALID	16	18
Provisional Ballots - REJECTED	0	5
Valid Provisional Ballots Cast	100.00%	78.26%
Rejected Provisional Ballots	0.00%	21.74%
VBM Voters	0	0
Not Registered In The State of Ohio	0	2
Wrong Precinct, Wrong Location	0	0
Correct Location Remakes	1	0
Rejected Not Including VBM & Not Registered of Ballots Cast	0.00%	6.65%
Wrong Precinct, Wrong Location of Ballots Cast	0.00%	0.00%

